
### TAG BRINK




# Mercedes-Benz Dealership Product Catalogue


September 2023

TAG Towbars are designed, manufactured and tested to comply with ADR62/01 standards. Towbars are rated to the vehicle's maximum towing capacity. Failure to monitor load limits and tow bal weights can lead to serious instability of towing vehicle and caravan.

TAG Towbars are proudly manufactured in Queensland, Australia. Copyright TAG Towbar. All Rights Reserved BRINK is a registered trade mark of Brink Towing Systems B.V. Netherlands. All Rights Reserved.







## Mercedes-Benz Dealership Product Catalogue

September 2023





TAG Towbars are designed, manufactured and tested to comply with ADR62/01 standards. Towbars are rated to the vehicle's maximum towing capacity. Failure to monitor load limits and tow ball weights can lead to serious instability of towing vehicle and caravan.

TAG Towbars are proudly manufactured in Queensland, Australia. Copyright TAG Towbar. All Rights Reserved. BRINK is a registered trade mark of Brink Towing Systems B.V. Netherlands. All Rights Reserved.

tagtowbars.com.au

### **Catalogue Reference**

#### **TOWBAR CLASS**

E European

H Heavy Duty / Class 4 (1-Piece Design)H3 Heavy Duty / Class 4 (3-Piece Design)

S Standard Duty / Class 2

#### T CAP/BW (KG)

Details the towing capacity and ball weight (in kg) of the towbar.

#### **LUG/BALL TYPE**

Details the type of lug or ball required for fitment (see abreviations for details).

EDD Euro Diagonal Detach (BMA/BMAR)

EF2 Euro Fixed 2 Bolt (C2)

EF4 Euro Fixed 4 Bolt (C4)

**EFB** Euro Flanged Ball

EHD Euro Horizontal Detach (BMC)

**EVD** Euro Vertical Detach (BMU)

FF2 Flat Fixed 2 Bolt

FR Flat Removable

Square 40x40mm Removable

\$50 Square 50x50mm Removable

TBA Lug To Be Advised

#### **EXPOSURE**

Indicates whether the tow bar is exposed (E), concealed (C) or partially concealed (PC) (below or behind bumper).

#### REVERSE SENSOR

Details the type of fitment for Reverse Sensor vehicles (see abreviations for details).

A Automatic

DB Dash Button

FF Factory Fit

NA Not Applicable

U2 Universal 2 Wire

VC Via Coding

#### **COATING**

Details the type of towbar coating/finish (see abreviations for details).

EID Enamel Immersion Dipped

PC Powder Coated

EC Electro Coated

#### **DEALER CODING**

Indicates if diagnostic coding is required as part of installation.

C Compulsory

M May be Required

NA Not Applicable

NR Not Required

O Optional



TAG Towbars are designed, manufactured and tested to comply with ADR62/01 standards. Towbars are rated to the vehicle's maximum towing capacity. Failure to monitor load limits and tow ball weights can lead to serious instability of towing vehicle and caravan.

Always refer to the vehicle owners manual before installation.

DESCRIPTION	YEAR (MM/YY)	вору	TOWBAR PART No.	BRAND	TOWBAR CLASS	T CAP (KG)	BW (KG)	COATING	TYPE / BALL	LUG PART No.	REMOVE BUMPER	BUMPER CUT OUT	EXPOSURE	FITTING TIME (H	WIRING HARNESS PART No.	WIRING TIME (H	SENSOR	CUT OFF	CODING	SUPPORT	SUPPORT	LED	OEM CON -NECTORS	TSP SUPPOR
			- ~			<u>6</u>		(2)	É				유	RS)	- W	RS)	'"			-			% z	-
MERCEDES AMG																Ref	er to ow	ners ma	nual for	towing ca	pacity a	nd additio	nal requi	irement
E53																								_
C238	07/18 - On	Coupe	MER735V	TAG	Е	1800	100	PC	EVD	T30	Yes	No	С	3	UNT300	3	NA	NA	NA					
	, ,														Universal ECU	J.								
MERCEDES-BENZ																Ref	er to ow	ners ma	nual for	towina ca	apacity a	nd additio	onal requi	irement
A-CLASS	_																			3				
W168	07/97 - 08/04	Hatchhack	BR-332500	Brink	F	1000	50	FC							UNT300	3	NA	NA	NA					
Not for AMG Styling	07/37 00/01	Tideeribaek	DI 332300	Dillik	_	1000	30								0.11.500		101	147	101					
Not for amg styling.															Universal ECU	J.								
W168	07/97 - 08/04	Hatchback	MER718	TAG	E	1000	50	PC	EHD	D28A	Yes	Yes	С	3	UNTEC2W	3	NA	NA	NR					
															Universal ECU									
W169, W176	09/04 - On	Hatchback	BR-443100	Brink	E	1500	80	EC	EDD						UNT300	3	NA	NA	NA					
		I													Universal ECU									
W176	06/12 - On	Hatchback	BR-608600	Brink	E	1500	80	EC							UNT300	3	NA	NA	NA					
Not for amg series. Not for amg styling. From 09-2015 also for amg		11-1-11-1	PD 500500	D. I. I.	-	1500	00	FC							Universal ECU		N14		ND					
W176	06/12 - On	Hatchback	BR-608600	Brink	E	1500	80	EC								3	NA	NA	NR					
Not for amg series. Not for amg styling. From 09-2015 also for amg W176	06/12 - 08/15	Hatchback	BR-552200	Drink	_	1500	80	EC	EDD						Universal ECU UNT300	3	NA	NA	NA					
Not for AMG series	06/12 - 06/15	Пасспраск	DK-332200	DIIIK	E .	1500	80	EC	EDD						0141300	3	INA	INA	INA					
Not for amg series. Not for amg styling.															Universal ECU	J.								
W176	06/12 - 08/15	Hatchback	BR-552200	Brink	E	1500	80	EC	EDD						UNT300	3	NA	NA	NA					
Not for amg series. Not for amg styling.															Universal ECU	l.								
W176	09/12 - On	Hatchback	BR-443100	Brink	E	1500	80	EC	EDD						BR-727617		Α	Α	С	Yes	Yes	Yes	Yes	Yes
															Direct Fit CAN available. No drive.									t hand
W176 Not for AMG series	09/12 - On	Hatchback	BR-552200	Brink	E	1500	80	EC	EDD						BR-727617		Α	Α	С	Yes	Yes	Yes	Yes	Yes
Not for amg series. Not for amg styling.															Direct Fit CAN available. No drive.									t hand
W176	09/12 - On	Hatchback	BR-608600	Brink	E	1500	80	EC							BR-727617		Α	Α	С	Yes	Yes	Yes	Yes	Yes
Not for amg series. Not for amg styling. From 09-2015 also for amg	styling.														Direct Fit CAN available. No drive.									t hand
W176	09/12 - 05/18	Hatchback	BR-552200	Brink	Е	1500	80	EC	EDD						BR-727617		Α	Α	С	Yes	Yes	Yes	Yes	Yes
Not for amg series. Not for amg styling.															Direct Fit CAN available. No drive.	I-Bus 7 ignition	Pin Wii switch	ring Ha led con	rness. I	lo conti power	nuous p solution	ower so availab	lution le. Right	t hand
V177, W177	06/18 - On	Hatchback, Sedan	BR-652200	Brink	E	2000	80	EC							UNT300	3	NA	NA	NA					
Not for amg series.															Universal ECU	J.								
B-CLASS																								
W245	03/05 - 06/12	Hatchback	BR-443100	Brink	Е	1500	80	EC	EDD						UNT300	3	NA	NA	NA					
															Universal ECU	J.								

MERCEDES-BENZ  B-CLASS  W242, W246  Not for any parise. Not for any chiling. Not for electric drive. Not for						CAP (KG)	BW (KG)	COATING	PARI No. LUG / BALL TYPE	LUG	REMOVE BUMPER	BUMPER CUT OUT	EXPOSURE	<u>ا</u> ا	WIRING HARNESS	WIRING TIME (HRS)	REVERSE	FOG CUT OFF	DEALER CODING	C2 SUPPORT	CHECK CTRL SUPPORT	LED	TECTORS
W242, W246																Ref	fer to ow	ners mar	ual for t	owing ca <sub>l</sub>	pacity and	additiona	l requiren
·																							
Not for ama sories. Not for ama stuling. Not for electric drive. Not for	11/11 - On	Hatchback	BR-608600	Brink	Е	1500	80	EC						ι	JNT300	3	NA	NA	NA				
Not for amg series. Not for amg styling. Not for electric drive. Not for	or style-line.													ι	Jniversal ECU								
W242, W246	11/11 - On	Hatchback	BR-608600	Brink	Е	1500	80	EC						ι	JNTEC2W	3	NA	NA	NR				
Not for amg series. Not for amg styling. Not for electric drive. Not fo	or style-line.													ι	Jniversal ECU								
W242, W246	11/11 - 12/18	Hatchback	BR-552200	Brink	E	1500	80	EC	EDD					ι	JNT300	3	NA	NA	NA				
Not for amg series. Not for amg styling. Not for electric drive. Not fo	or style-line.													ι	Jniversal ECU								
W242, W246	02/12 - On	Hatchback	BR-608600	Brink	E	1500	80	EC						E	BR-727617		Α	Α	С	Yes	Yes	Yes `	res Y
Not for amg series. Not for amg styling. Not for electric drive. Not fo	or style-line.													a	Direct Fit CAN available. No i drive.								
W246 Not for AMG series	02/12 - On	Hatchback	BR-552200	Brink	Е	1500	80	EC	EDD					E	BR-727617		Α	Α	С	Yes	Yes	Yes `	Yes Y
Not for amg series. Not for amg styling. Not for electric drive. Not fo	or style-line.													a	Direct Fit CAN available. No i drive.								
W242, W246	02/12 - 12/18	Hatchback	BR-552200	Brink	Е	1500	80	EC	EDD					E	3R-727617		Α	Α	С	Yes	Yes	Yes '	res Y
Not for amg series. Not for amg styling. Not for electric drive. Not fo	or style-line.													a	Direct Fit CAN available. No i drive.								
W246 Not for AMG series	04/12 - On	Hatchback	BR-552200	Brink	Е	1500	80	EC	EDD					ι	JNT300	3	NA	NA	NA				
Not for amg series. Not for amg styling. Not for electric drive. Not for	or style-line.													ι	Jniversal ECU								
W247	12/18 - On	Hatchback	BR-652200	Brink	E	2000	80	EC						ι	JNT300	3	NA	NA	NA				
Also fits vehicles with "smart opener system".														ι	Jniversal ECU								
C-CLASS																							
S202, W203	05/00 - 02/07	Sedan, Wagon	BR-432700	Brink	Е	1500	75	EC	EDD					ι	JNT300	3	NA	NA	NA				
Not for amg series. Not for amg styling. Not for clk. Not for sport-co	oupé.													ι	Jniversal ECU								
CL203, S203, S204, W204	03/01 - 08/14	Coupe, Sedan, Wagon	BR-432700	Brink	E	1500	75	EC	EDD					·	JNT300	3	NA	NA	NA				
Not for amg series. Not for amg styling.														ι	Jniversal ECU								
C204, S204, W204 Not for AMG series	01/07 - On	Coupe, Sedan, Wagon	BR-493500	Brink	E	1900	100	EC	EDD					·	JNT300	3	NA	NA	NA				
Not for amg series. Not for amg styling. For vehicles without level re	egulation.	, ,												ι	Jniversal ECU								
S204, W204	01/07 - 03/14	Sedan, Wagon	BR-493500	Brink	Е	1900	100	EC	EDD					ι	JNT300	3	NA	NA	NA				
Not for amg series. Not for amg styling. For vehicles without level re	egulation.	· -												ι	Jniversal ECU				1				
S204, W204	01/07 - 08/14	Sedan, Wagon	BR-582000	Brink	Е	1800	100	EC	EVD					ι	JNT300	3	NA	NA	NA				

DESCRIPTION	YEAR (MM/YY)	ВОДУ	TOWBAR PART No.	BRAND	TOWBAR CLASS	T CAP (KG)	BW (KG)	COATING	LUG / BALL	LUG PART No.	BUMPER	CUT OUT	EXPOSURE	FITTING TIME (HRS)	WIRING HARNESS PART No.	WIRING TIME (HRS)	SENSOR	CUT OFF	CODING	SUPPORT	SUPPORT	LED SUPPORT	OEM CON -NECTORS	TSP SUPPORT
MERCEDES-BENZ																		nore ma	anual for	towing c	nacity ar	ıd additio	nal roqu	iromont
C-CLASS	_															Kei	ei to ow	mers me	indai 101	towing co	ірасісу аі	ia additioi	nai requ	Tement
C204, S204, W204	03/07 - On	Coupe,	BR-493500	Brink	F	1900	100	FC	EDD						BR-727537		Α	Α	С	Yes	Yes	Yes	Yes	Yes
Not for AMG series	03/07 - 011	Sedan, Wagon	BR-493300	DITIK	_	1900	100	LC	LDD						DK-727337					163	ies	163	163	163
Not for amg series. Not for amg styling. For vehicles with	out level regulation.														Direct Fit CAl available. No drive.									t hand
W204	03/07 - 01/14	Sedan	BR-588300	Brink	Е	1900	75	EC							BR-727537		Α	Α	С	Yes	Yes	Yes	Yes	Yes
Not for amg series. Not for amg styling. Not for keyless-g	o comfort package. For vehic	les which are	e allowed to tow.												Direct Fit CAl available. No drive.	N-Bus 7 ignition	Pin Wir switch	ring Ha ed con	rness. tinuous	No conti	nuous p solution	ower sol available	lution e. Righ	t hand
S204, W204	03/07 - 08/14	Sedan, Wagon	BR-432700	Brink	Е	1500	75	EC	EDD						BR-727537		Α	Α	С	Yes	Yes	Yes	Yes	Yes
Not for amg series. Not for amg styling.															Direct Fit CAl available. No drive.									t hand
S204, W204	03/07 - 08/14	Sedan, Wagon	BR-493500	Brink	Е	1900	100	EC	EDD						BR-727537		Α	Α	С	Yes	Yes	Yes	Yes	Yes
Not for amg series. Not for amg styling. For vehicles with	out level regulation.														Direct Fit CAl available. No drive.									t hand
S204, W204	03/07 - 08/14	Sedan, Wagon	BR-582000	Brink	E	1800	100	EC	EVD						BR-727537		Α	Α	С	Yes	Yes	Yes	Yes	Yes
Not for amg series. Not for amg styling. For vehicles with	out level regulation.														Direct Fit CAl available. No drive.									t hand
C204, W204	06/11 - On	Coupe	BR-582000	Brink	Е	1800	100	EC	EVD						BR-727537		Α	Α	С	Yes	Yes	Yes	Yes	Yes
Not for amg series, not for amg styling, for vehicles with	out level regulation														Direct Fit CAl available. No drive.									t hand
C204, W204	06/11 - 10/15	Coupe	BR-582000	Brink	Е	1800	100	EC	EVD						UNT300	3	NA	NA	NA					
Not for amg series, not for amg styling, for vehicles with	out level regulation														Universal EC	U.								
C205, S205, W204, W205	08/13 - On	Coupe, Sedan, Wagon	BR-588300	Brink	E	1900	75	EC							UNT300	3	NA	NA	NA					
Not for amg series. Not for amg styling. Not for keyless-g	o comfort package. For vehic	les which are	allowed to tow.												Universal EC	U.								
W205	08/14 - On	Sedan	BR-588300	Brink	E	1900	75	EC							UNT707	3	FF	Me	NR					
Not for amg series. Not for amg styling. Not for keyless-g	o comfort package. For vehic	les which are	e allowed to tow.												Direct Fit Wir	ing Har	ness.							
CLA																								
C117, X117	01/13 - On	Coupe, Wagon	BR-608600	Brink	E	1500	80	EC							UNT300	3	NA	NA	NA					
Not for amg series. Not for amg styling.													-		Universal EC	U.								
C117, X117	01/13 - On	Coupe, Wagon	BR-608600	Brink	E	1500	80	EC							UNTEC2W	3	NA	NA	NR					
Not for amg series. Not for amg styling.		-													Universal EC	U.								
C117	01/13 - 03/19	Coupe	BR-576600	Brink	Е	1500	80	EC	EDD						UNT300	3	NA	NA	NA					
Not for amg series. Not for amg styling.															Universal EC	U.								

DESCRIPTION	YEAR (MM/YY)	вору	TOWBAR PART No.	BRAND	TOWBAR CLASS	T CAP (KG)	BW (KG)	COATING	LUG / BALL TYPE	LUG PART No.	REMOVE BUMPER	BUMPER CUT OUT	EXPOSURE	FITTING TIME (HRS)	WIRING HARNESS PART No.	TIME (HRS)	SENSOR	CUT OFF	CODING	C2 SUPPORT	CHECK CTRL SUPPORT	LED SUPPORT	OEM CON -NECTORS	TSP SUPPORT
MERCEDES-BENZ																Re	efer to ow	vners ma	nual for	towing cap	pacity and	d addition	ial requ	rement.
CLA	_																							
C117, X117 Not for AMG series	06/13 - On	Coupe, Wagon	BR-576600	Brink	Е	1500	80	EC	EDD						BR-727617		Α	Α	С	Yes	Yes	Yes	Yes	Yes
Not for amg series. Not for amg styling.															Direct Fit CAN available. No drive.									: hand
C117, X117	06/13 - On	Coupe, Wagon	BR-608600	Brink	Е	1500	80	EC							BR-727617		Α	Α	С	Yes	Yes	Yes	Yes	Yes
Not for amg series. Not for amg styling.															Direct Fit CAN available. No drive.									hand
C117	06/13 - 03/19	Coupe	BR-576600	Brink	Е	1500	80	EC	EDD						BR-727617		Α	Α	С	Yes	Yes	Yes	Yes	Yes
Not for amg series. Not for amg styling.															Direct Fit CAN available. No drive.									; hand
C117, X117 Not for AMG series	08/13 - On	Coupe, Wagon	BR-576600	Brink	Е	1500	80	EC	EDD						UNT300	3	NA	NA	NA					
Not for amg series. Not for amg styling.															Universal ECU	J.								
X117	01/15 - 03/19	Wagon	BR-576600	Brink	Е	1500	80	EC	EDD						UNT300	3	NA	NA	NA					
Not for amg series.															Universal ECU	J.								
X117	03/15 - 03/19	Wagon	BR-576600	Brink	Е	1500	80	EC	EDD						BR-727617		Α	Α	С	Yes	Yes	Yes	Yes	Yes
Not for amg series.															Direct Fit CAN available. No drive.									: hand
E-CLASS																								
W210 Not for AMG series	06/95 - 06/97	Sedan	BR-229400	Brink	Е	2200	75	EC							UNT022	2	NA	NA	NA					
Not for amg series. Not for amg styling. Not for vehicles with air $\operatorname{co}$	onditioning with pe	rmanent heatin	g function.												Universal Har	ness w	rith 7 Pi	n Flat P	ug.					
A124, S210, S211, W210, W211	01/96 - 07/09	Convertible, Sedan, Wagon	BR-229400	Brink	E	2200	75	EC							UNT022	2	NA	NA	NA					
Not for amg series. Not for amg styling. Not for vehicles with air co	nditioning with pe	rmanent heatin	g function.												Universal Har	ness w	ith 7 Pi	n Flat P	ug.					
C207, S211, S212, W211, W212	03/02 - On	Coupe, Sedan, Wagon	BR-389300	Brink	Е	2200	88	EC	EHD						UNT300	3	NA	NA	NA					
Not for amg series. Not for amg styling. Attention! Depending on e these parts from a mercedes dealer.	ngine version, cha	nges may be ne	ecessary in the o	cooling	system.	If the de	elivere	d reinf	orceme	nt brackets	don't fit,	, you ha	ave to o	order	Universal ECU	J.								
S211	07/03 - 07/09	Wagon	BR-439400	Brink	Е	2100	88	EC	EDD						UNT300	3	NA	NA	NA					
Not for amg series. Not for amg styling. Attention! Depending on e	ngine version, cha	nges may be no	ecessary in the o	cooling	system.										Universal ECU	J.								
S211	07/03 - 07/09		MER714		E	2100	88	PC	EHD	D39A	Yes	No	С	3	UNTEC2W	3	NA	NA	NR					
		'													Universal ECU	J.								
A207, C207, S212, W212	01/09 - On	Convertible, Coupe, Sedan, Wagon	BR-530900	Brink	E	2100	84	EC	EDD						UNT300	3	NA	NA	NA					
Not for amg series. Not for amg styling. Not for hybrid. Not for veh	icles with "smart o	pener system".													Universal ECU	J.								

DESCRIPTION	YEAR (MM/YY)	вору	TOWBAR PART No.	BRAND	TOWBAR CLASS	T CAP (KG)	BW (KG)	COATING	LUG / BALL TYPE	LUG PART No.	REMOVE BUMPER	BUMPER CUT OUT	EXPOSURE	PART No.	WIRING HARNESS	WIRING TIME (HRS)	REVERSE SENSOR	CUT OFF	DEALER CODING	C2 SUPPORT	CHECK CTRL SUPPORT	LED SUPPORT	OEM CON -NECTORS	TSP SUPPORT
MERCEDES-BENZ																Refe	er to owr	ners mai	nual for t	owing ca	pacity an	d additior	nal requi	rement
E-CLASS																								
A207, C207, S212, W212	03/09 - On	Convertible, Coupe, Sedan, Wagon	BR-530900	Brink	E	2100	84	EC	EDD					BF	R-727537		Α	A	С	Yes	Yes	Yes	Yes	Yes
Not for amg series. Not for amg styling. Not for hybrid. Not for vehic	cles with "smart o	pener system".												av	rect Fit CAN ailable. No i ve.									hand
A207, C207, S212, W212	03/09 - On	Convertible, Coupe, Sedan, Wagon	BR-531600	Brink	E	2100	84	EC	ERT					BF	R-727537		А	Α	С	Yes	Yes	Yes	Yes	Yes
Not for amg series. Not for amg styling. Not for hybrid. From 01-201	.3 without bumpe	r cut. Not for v	ehicles with "sm	art ope	ner syst	em".								av	rect Fit CANailable. No i									hand
A207, C207, S212, W212	03/09 - On	Convertible, Coupe, Sedan, Wagon	BR-582400	Brink	E	2100	84	EC	EVD					BF	R-727537		А	Α	С	Yes	Yes	Yes	Yes	Yes
Not for amg series. Not for amg styling. Not for hybrid. Not for vehic	cles with "smart o	pener system".												av	rect Fit CANailable. No i									hand
S212, W212	03/09 - On	Sedan, Wagon	BR-389300	Brink	Е	2200	88	EC	EHD					BF	R-727537		Α	Α	С	Yes	Yes	Yes	Yes	Yes
Not for amg series. Not for amg styling. Attention! Depending on en these parts from a mercedes dealer.	gine version, cha		ecessary in the o	cooling	system.	If the de	elivere	d reinf	orceme	nt brackets	s don't fit	, you ha	ave to or	av	rect Fit CAN ailable. No i									hand
A207, C207, S212, W212	07/09 - On	Convertible, Coupe, Sedan, Wagon	BR-531600	Brink	E	2100	84	EC	ERT						NT300	3	NA	NA	NA					
Not for amg series. Not for amg styling. Not for hybrid. From 01-201	.3 without bumpe	r cut. Not for v	ehicles with "sm	art ope	ner syst	em".								Un	iversal ECU									
A207, C207, S212, W212	07/09 - On	Convertible, Coupe, Sedan, Wagon	BR-582400	Brink	E	2100	84	EC	EVD					UI	NT300	3	NA	NA	NA					
Not for amg series. Not for amg styling. Not for hybrid. Not for vehic	cles with "smart o	pener system".												Un	iversal ECU									
W213	01/16 - On	Sedan	BR-617700	Brink	E	2100	85	EC	EVD					BF	R-727643		Α	Α	С	Yes	Yes	Yes	Yes	Yes
Not for amg series. Fits also vehicles with keyless-go system.														av	rect Fit CAN ailable. No i ve.									nand
W213	01/16 - On	Sedan	BR-617700	Brink	Е	2100	85	EC	EVD					U	NT300	3	NA	NA	NA					
Not for amg series. Fits also vehicles with keyless-go system.														Un	iversal ECU									
C238, S213	01/17 - On	Coupe, Wagon	BR-617700	Brink	E	2100	85	EC	EVD					BF	R-727643		Α	Α	С	Yes	Yes	Yes	Yes	Yes
Fits also vehicles with keyless-go system.														av	rect Fit CAN ailable. No i ve.									nand
C238, S213	01/17 - On	Coupe, Wagon	BR-617700	Brink	Е	2100	85	EC	EVD					U	NT300	3	NA	NA	NA					
Fits also vehicles with keyless-go system.														Un	iversal ECU									

DESCRIPTION	YEAR (MM)/YY)	вору	TOWBAR PART No.	BRAND	TOWBAR CLASS	T CAP (KG)	BW (KG)	COATING	LUG / BALL TYPE	LUG PART No.	REMOVE BUMPER	BUMPER CUT OUT	EXPOSURE	FITTING TIME (HRS)	WIRING HARNESS PART No.	WIRING TIME (HRS)	REVERSE	FOG CUT OFF	DEALER CODING	C2 SUPPORT	SUPPORT	LED SUPPORT	-NECTORS	SUPPORT
MERCEDES-BENZ									<u> </u>						_			ners mar	ual for to	owing ca	nacity ar	d additio	nal reg	uiremer
																rtei	ci to ow	ners mai	iddi for t	Jimig cu	pacity ai	ia addido	indi req	an emen
<b>GLA</b> H247	02/20 - On	SUV	BR-687700	Drink	-	2000	100	EC							UNT300	3	NA	NA	NA					
Not for adblue. Not for amg series. Also fits vehic		SUV	BK-08//UU	Brink	E	2000	100	EC							Universal ECU		INA	INA	NA					
•	lies with smart opener system.														Offiversal LCC	•								
GLA-CLASS V4FC	12/12 01/20	CUN	DD 500100	Dutal	-	1000	75	FC	E) (D						LINTOO	_	NIA	NIA	NIA					
X156	12/13 - 01/20	Wagon	BR-588100	Brink	E	1800	75	EC	EVD						UNT300	3	NA	NA	NA					
Not for amg series.															Universal ECU									
X156	03/14 - 01/20	SUV, Wagon	BR-588100	Brink	E	1800	75	EC	EVD						BR-727617		Α	Α	С	Yes	Yes	Yes	Yes	Yes
Not for amg series.															Direct Fit CAN available. No drive.									nt hand
X156	03/14 - 01/20	Wagon	MER717	TAG	Е	1600	100	PC	EHD	D46A	Yes	No	С	3	BR-727617		Α	Α	С	Yes	Yes	Yes	Yes	Yes
															Direct Fit CAN available. No drive.									nt hand
X156	04/14 - On	Wagon	MER717	TAG	Е	1600	100	PC	EHD	D46A	Yes	No	С	3	UNTEC2W	3	NA	NA	NR					
		_													Universal ECU									
GLB																								
X247	08/19 - On	SUV	BR-687700	Brink	Е	2000	100	EC							UNT300	3	NA	NA	NA					
Not for adblue. Not for amg series. Also fits vehic	cles with "smart opener system".														Universal ECU									
GLC																								
X253	04/16 - On	SUV	BR-609200	Brink	Е	2500	100	EC	EVD						UNT300	3	NA	NA	NA					
Not for amg series. Not for amg styling. Not for k	eyless-go comfort package. Not for p	lug-in hybrid. N	Not for vehicles	with "s	mart ope	ener syst	em".								Universal ECU									
GLC-CLASS																								
X253	06/15 - On	Wagon	BR-609200	Brink	Е	2500	100	EC	EVD						UNT300	3	NA	NA	NA					
Not for amg series. Not for amg styling. Not for k	eyless-go comfort package. Not for p	lug-in hybrid. N	Not for vehicles	with "s	mart ope	ener syst	em".								Universal ECU									
X247	02/20 - On	SUV	BR-687700	Brink	E	2000	100	EC							UNT300	3	NA	NA	NA					
Not for adblue. Not for amg series. Also fits vehic	cles with "smart opener system".														Universal ECU									
GL-CLASS																								
X166 Not for AMG series	07/12 - On	Wagon	BR-580900	Brink	Е	3500	135	EC	EDD						UNT300	3	NA	NA	NA					
Not for amg series. Not for amg styling. Not for b	luetec. For vehicles without level reg	ulation.													Universal ECU									
X166 Not for AMG series	12/12 - On	Wagon	BR-580900	Brink	Е	3500	135	EC	EDD						BR-727607		Α	Α	С	Yes	Yes	Yes	Yes	Yes
Not for amg series. Not for amg styling. Not for b	luetec. For vehicles without level reg	ulation.													Direct Fit CAN available. No drive.									nt hand
X247	08/19 - On	SUV	BR-687700	Brink	Е	2000	100	EC							UNT300	3	NA	NA	NA					
	cles with "smart opener system".														Universal ECU									

DESCRIPTION	YEAR (MM/YY)	вору	TOWBAR PART No.	BRAND	TOWBAR CLASS	T CAP (KG)	BW (KG)	COATING	LUG / BALL TYPE	LUG PART No.	BUMPER	BUMPER CUT OUT	EXPOSURE	FITTING TIME (HRS)	WIRING HARNESS PART No.	WIRING TIME (HRS)	SENSOR	CUT OFF	CODING	SUPPORT	SUPPORT	LED SUPPORT	OEM CON -NECTORS	TSP SUPPORT
MERCEDES-BENZ																Ref	er to ow	ners ma	nual for	towing ca	pacity an	d additio	nal requir	rement
GLE	_																							
W166	06/17 - 10/18	SUV	BR-554200	Brink	F	3500	140	FC	EDD						BR-727587		Α	Α	С	Yes	Yes	Yes	Yes	Yes
Not for amg line. Not for amg series. Not for coupé.	00,17 10,10	501		J		3300	1.0		200						Direct Fit CAN- available. No ig drive.		Pin Wi	ring Ha	rness. N	lo conti	nuous p	ower so	lution	
V167	10/18 - On	SUV	BR-687400	Brink	Е	3500	140	EC								3	NA	NA	NA					
Not for amg series, not for amg styling, not for eq power, als	o fits vehicles with "sma	irt opener sy	stem"												Universal ECU.									
GLE-CLASS																								
W166	04/15 - On	Wagon	BR-554200	Brink	Е	3500	140	EC	EDD						750048EJ	2	VC	NA	NA					
Not for amg line. Not for amg series. Not for coupé.															Direct Fit CAN-	·Bus W	/iring H	arness.						
W166	04/15 - On	Wagon	BR-554200	Brink	Е	3500	140	EC	EDD						BR-727587		Α	Α	С	Yes	Yes	Yes	Yes	Yes
Not for amg line. Not for amg series. Not for coupé.															Direct Fit CAN- available. No ig drive.									hand
C292	10/15 - 01/18	Coupe	MER730	TAG	Е	3500	140	PC	EHD	D53A	Yes	Yes	С	3	UNT300	3	NA	NA	NA					
															Universal ECU.									
C292	10/15 - 01/18	Coupe	MER730V	TAG	Е	2450	140	PC	EVD	D53V	Yes	No	С	3	UNT300	3	NA	NA	NA					
															Universal ECU.									
V167	05/19 - On	SUV	BR-687400	Brink	E	3500	140	EC							UNT300	3	NA	NA	NA					
Not for amg series, not for amg styling, not for eq power, als	o fits vehicles with "sma	irt opener sy	stem"												Universal ECU.									
V167	05/19 - On	SUV	MER740V	TAG	Е	2480	140	PC	EVD		Yes	Yes	С	2	UNT300	3	NA	NA	NA					
															Universal ECU.									
GLK-CLASS																								
X204	12/08 - 05/12	SUV	BR-516800	Brink	E	2100	130	EC	EDD						UNT300	3	NA	NA	NA					
Not for sport pack.															Universal ECU.									
X204	06/12 - 06/15	SUV	BR-579100	Brink	E	2500	100	EC	EDD						UNT300	3	NA	NA	NA					
Not for sport pack.															Universal ECU.									
M-CLASS																								
W163 Not for vehicles with spare wheel on the tailgate	09/98 - 06/05	Wagon	BR-349900	Brink	E	3500	150	EC	EF2						UNT022	2	NA	NA	NA					
Not for vehicles with spare wheel on the tailgate															Universal Harn	ess wi	th 7 Pir	n Flat P	lug.					
W163	02/03 - 06/05	SUV	BR-349900	Brink	E	3500	150	EC	EF2						UNT022	2	NA	NA	NA					
Not for vehicles with spare wheel on the tailgate															Universal Harn	ess wi	th 7 Pir	n Flat P	lug.					
W164 Not for AMG series	07/05 - 03/12	Wagon	BR-443300	Brink	E	3500	140	EC	EDD							3	NA	NA	NA					
Not for amg series. Not for amg styling.															Universal ECU.									
W164 Not for AMG series	07/05 - 03/12	Wagon	BR-443300	Brink	E	3500	140	EC	EDD						UNTEC2W	3	NA	NA	NR					
Not for amg series. Not for amg styling.															Universal ECU.									
W164	07/09 - 12/11	SUV	BR-443300	Brink	E	3500	140	EC	EDD						UNT300	3	NA	NA	NA					
Not for amg series. Not for amg styling.															Universal ECU.									
W164	07/09 - 12/11	SUV	BR-443300	Brink	E	3500	140	EC	EDD							3	NA	NA	NR					
Not for amg series. Not for amg styling.															Universal ECU.									

DESCRIPTION	YEAR (MM/YY)	вору	TOWBAR PART No.	BRAND	TOWBAR	T CAP (KG)	BW (KG)	COATING	TYPE	LUG PART No.	REMOVE BUMPER	BUMPER CUT OUT	EXPOSURE	WIRING HARNESS PART No.	TIME (HRS)	SENSOR	CUT OFF	CODING	C2 SUPPORT	CHECK CTRL SUPPORT	LED SUPPORT	OEM CON	TSP SUPPORT
						<u> </u>			-						(S)					핃		<b>3</b> ,	
MERCEDES-BENZ															Re	fer to ov	ners ma	nual for t	owing cap	acity and	d addition	al requi	rement
M-CLASS																							
166, W164, W166	01/12 - On	SUV, Wagon	BR-554200	Brink	E	3500	140	EC	EDD					BR-727587		Α	Α	С	Yes	Yes	Yes	Yes	Yes
Not for amg series.														Direct Fit CA available. No drive.									hand
W164 Not for AMG series	01/12 - 03/12	Wagon	BR-443300	Brink	E	3500	140	EC	EDD					BR-727587		Α	Α	С	Yes	Yes	Yes	Yes	Yes
Not for amg series. Not for amg styling.														Direct Fit CA available. No drive.									hand
166, W166	04/12 - On	Wagon	BR-554200	Brink	Е	3500	140	EC	EDD					750048EJ	2	VC	NA	NA					
Not for amg series.														Direct Fit CA	N-Bus V	Viring H	arness.						
R-CLASS																							
V251, V252, W251	01/06 - 12/14	Minibus, Van	BR-461700	Brink	E	2100	85	EC	EDD					UNT300	3	NA	NA	NA					
														Universal EC	J.								
S-CLASS																							
W221	12/05 - 12/13	Sedan	MER715	TAG	Е	2100	85	PC	EHD	D44A	Yes	No	C 3	UNTEC2W	3	NA	NA	NR					
														Universal EC	J.								
SPRINTER																							
904, 906	02/96 - On	Bus, Cab Chassis, Van	BR-293100	Brink	E	2800	120	EC	EF2					UNTEC2W	3	NA	NA	NR					
Fits only wheelbase 3,55m. Fits only wheelbase 4,02m. For vehicles	with a footboard,	unless with a f	footboard over t	he entir	re width	of the c	ar.							Universal EC	J.								
315CDI, 906	10/06 - 06/18	Bus, Cab Chassis	BR-511200	Brink	E	3500	140	EC	EF2					UNT300	3	NA	NA	NA					
Not for 4x4, fits only single and double cabin, fits only wheelbase 3. vehicles without footboard, fits only single air, not for 4motion, fits change a bumperpart at the dealer, fits only rwd, not for models wi	only 3.0 ton variar	nt, fits only 3.5	ton variant, for	vehicle											J.								
906			BR-293100		Е	2800	120	EC	EF2					BR-727477		Α	Α	NR	Yes	Yes	Yes	Yes	Yes
Fits only wheelbase 3,55m. Fits only wheelbase 4,02m. For vehicles	with a footboard,	unless with a	footboard over t	he entir	re width	of the c	ar.							Direct Fit 7 Fignition switch									10
906	02/10 - 06/18	Cab Chassis	BR-511400	Brink	Е	3500	150	EC	EF4					BR-727477		Α	Α	NR	Yes	Yes	Yes	Yes	Yes
Not for 4x4. Fits only single and double cabin. Fits only wheelbase 3	3250mm (swb). Fit	s only wheelba	ase 3665mm (m	wb).										Direct Fit 7 Fignition switch									10
906	02/10 - 06/18	Cab Chassis	BR-511400	Brink	Е	3500	150	EC	EF4					UNTEC2W	3	NA	NA	NR					
Not for 4x4. Fits only single and double cabin. Fits only wheelbase 3	3250mm (swb). Fit	s only wheelba	ise 3665mm (m	wb).										Universal EC	J.								
314CDI 907, 316CDI 907, 319CDI 907, 414CDI 907, 416CDI 907, 419CDI 907, 516CDI 907, 519CDI 907, W910	02/18 - On	Cab Chassis, Van	T7P711	TAG	Н	3500	350	PC	S50	L4045			2	BR-727665	2	DB		0					
														Direct Fit CA	N-Bus V	Viring H	arness.						
314CDI 907, 316CDI 907, 319CDI 907, 414CDI 907, 416CDI 907, 419CDI 907, 516CDI 907, 516CDI W907, 519CDI 907, 907	06/18 - On	Cab Chassis, Van, Van, Wagon	T7P711	TAG	Н	3500	350	PC	S50	L4045			2	750112EJ	2	DB		0					
		-												Direct Fit CA	 V-Bus V	Virina H	arness.						

DESCRIPTION	YEAR (MM/YYY)	ВОДУ	TOWBAR PART No.	BRAND	TOWBAR CLASS	T CAP (KG)	BW (KG)	COATING	PART No. LUG / BALL TYPE	LUG	REMOVE BUMPER	BUMPER CUT OUT	TIME (HRS)	WIRING HARNESS PART No.	TIME (HRS)	SENSOR	CUT OFF	DEALER CODING	C2 SUPPORT	SUPPORT	LED SUPPORT	OEM CON -NECTORS	SUPPORT
MERCEDES-BENZ															Re	efer to ow	ners mai	nual for t	owing ca	apacity a	nd additio	nal require	ement
SPRINTER 2-t																							
901, 902	04/00 - 05/06	Bus, Van	BR-293100	Brink	Е	2800	120	EC	EF2					UNTEC2W	3	NA	NA	NR					
Fits only wheelbase 3,55m. Fits only wheelbase 4,02r	m. For vehicles with a footboard,	unless with a f	ootboard over t	ne entir	e width	of the c	ar.							Universal EC	U.								
SPRINTER 3,5-t																							
906, 907, 910, B906, B907, B910	06/06 - On	Bus, Cab Chassis	BR-511200	Brink	Е	3500	140	EC	EF2					UNT300	3	NA	NA	NA					
Not for 4x4, fits only single and double cabin, fits only vehicles without footboard, fits only single air, not for change a bumperpart at the dealer, fits only rwd, not	r 4motion, fits only 3.0 ton variar	nt, fits only 3.5	ton variant, for	vehicles										Universal EC	U.								
907, 910, B907, B910	02/18 - On	Cab Chassis	BR-511200	Brink	Е	3500	140	EC	EF2					BR-727667	,	Α	Α	С	Yes	Yes	Yes	Yes	Yes
Not for 4x4, fits only single and double cabin, fits onl vehicles without footboard, fits only single air, not for change a bumperpart at the dealer, fits only rwd, not For vehicles without prepared connector for wiring ki	r 4motion, fits only 3.0 ton variant for models with original underru	nt, fits only 3.5	ton variant, for	vehicles										Direct Fit CA available. No	N-Bus i ignitio	7 Pin Wi n switch	ring Har ed cont	ness. N inuous	o contii power s	nuous p solution	ower so availabl	ution e.	
SPRINTER 3-t																							
903, B903	02/95 - 05/06	Bus, Van	BR-293100	Brink	Е	2800	120	EC	EF2					UNTEC2W	3	NA	NA	NR					
Fits only wheelbase 3,55m. Fits only wheelbase 4,02r	m. For vehicles with a footboard,	unless with a f	ootboard over t	ne entir	e width	of the c	ar.							Universal EC	U.								
1 100 01117 111100100000 07001111 1 100 01117 111100100000 17021																							
B906	06/06 - 06/18		BR-511200			1	140		EF2		4050			UNT300	3	NA	NA	NA					
B906  Not for 4x4, fits only single and double cabin, fits only vehicles without footboard, fits only single air, not for change a bumperpart at the dealer, fits only rwd, not	06/06 - 06/18 y wheelbase 3250mm (swb), fits r 4motion, fits only 3.0 ton variar	only wheelbas nt, fits only 3.5	e 3665mm (mw ton variant, for	o), fits ovehicles	only wh	eelbase 4	1325mm	ı (lwb)	, fits only					UNT300 Universal EC		NA	NA	NA					
B906  Not for 4x4, fits only single and double cabin, fits only vehicles without footboard, fits only single air, not for change a bumperpart at the dealer, fits only rwd, not SPRINTER 4,6-t	06/06 - 06/18 y wheelbase 3250mm (swb), fits r 4motion, fits only 3.0 ton variar t for models with original underru	only wheelbas nt, fits only 3.5 in protector, fit	e 3665mm (mw ton variant, for s only 4.6 ton va	o), fits ovehicles ariant	only who	eelbase 4 ind witho	1325mm ut footb	n (lwb) loard, i	, fits only f necessa					Universal EC	U.								
B906  Not for 4x4, fits only single and double cabin, fits only vehicles without footboard, fits only single air, not for	06/06 - 06/18  y wheelbase 3250mm (swb), fits r 4motion, fits only 3.0 ton variar t for models with original underru  06/06 - 06/18  y wheelbase 3250mm (swb), fits r 4motion, fits only 3.0 ton variar	only wheelbas ht, fits only 3.5 In protector, fit  Cab Chassis only wheelbas ht, fits only 3.5	e 3665mm (mw ton variant, for s only 4.6 ton vi BR-511200 e 3665mm (mw ton variant, for	Brink  o), fits o	E only who	eelbase 4 and without 3500 eelbase 4	1325mm ut footb 140 1325mm	ec (lwb)	fits only f necessar	ry, models	s with fo	nm (xl -	have to		3	NA NA	NA NA	NA NA					
B906  Not for 4x4, fits only single and double cabin, fits only vehicles without footboard, fits only single air, not for change a bumperpart at the dealer, fits only rwd, not   SPRINTER 4,6-t  B906  Not for 4x4, fits only single and double cabin, fits only vehicles without footboard, fits only single air, not for change a bumperpart at the dealer, fits only rwd, not	06/06 - 06/18  y wheelbase 3250mm (swb), fits r 4motion, fits only 3.0 ton variar t for models with original underru  06/06 - 06/18  y wheelbase 3250mm (swb), fits r 4motion, fits only 3.0 ton variar	only wheelbas ht, fits only 3.5 In protector, fit  Cab Chassis only wheelbas ht, fits only 3.5	e 3665mm (mw ton variant, for s only 4.6 ton vi BR-511200 e 3665mm (mw ton variant, for	Brink  o), fits o	E only who	eelbase 4 and without 3500 eelbase 4	1325mm ut footb 140 1325mm	ec (lwb)	fits only f necessar	ry, models	s with fo	nm (xl -	have to	Universal EC	3								
B906  Not for 4x4, fits only single and double cabin, fits only vehicles without footboard, fits only single air, not for change a bumperpart at the dealer, fits only rwd, not SPRINTER 4,6-t B906  Not for 4x4, fits only single and double cabin, fits only vehicles without footboard, fits only single air, not for change a bumperpart at the dealer, fits only rwd, not SPRINTER 5-t	06/06 - 06/18  y wheelbase 3250mm (swb), fits r 4motion, fits only 3.0 ton variar t for models with original underru  06/06 - 06/18 y wheelbase 3250mm (swb), fits r 4motion, fits only 3.0 ton variar t for models with original underru	only wheelbas tt, fits only 3.5 in protector, fit Cab Chassis only wheelbas tt, fits only 3.5 in protector, fit	e 3665mm (mw ton variant, for s only 4.6 ton vi BR-511200 e 3665mm (mw ton variant, for	Brink  D), fits overhicles  Brink  D), fits overhicles	E conly who	3500 eelbase 4 and witho	1325mm ut footb 140 1325mm	EC (lwb)	fits only f necessar	ry, models	s with fo	nm (xl -	have to	Universal EC	3				Yes	Yes	Yes	Yes	Yes
B906  Not for 4x4, fits only single and double cabin, fits only vehicles without footboard, fits only single air, not for change a bumperpart at the dealer, fits only rwd, not  SPRINTER 4,6-t  B906  Not for 4x4, fits only single and double cabin, fits only vehicles without footboard, fits only single air, not for	06/06 - 06/18  y wheelbase 3250mm (swb), fits r 4motion, fits only 3.0 ton variar t for models with original underru  06/06 - 06/18  y wheelbase 3250mm (swb), fits r 4motion, fits only 3.0 ton variar t for models with original underru  06/06 - 06/18	only wheelbas ht, fits only 3.5 in protector, fit Cab Chassis only wheelbas ht, fits only 3.5 in protector, fit Cab Chassis	e 3665mm (mw ton variant, for s only 4.6 ton vi BR-511200 e 3665mm (mw ton variant, for s only 4.6 ton vi	Brink  Brink  Brink  Brink  Brink	E conly who	3500 eelbase 4 and witho	1325mm ut footb 140 1325mm ut footb	EC (lwb)	, fits only f necessar EF2 , fits only f necessar	ry, models	s with fo	nm (xl -	have to	Universal EC	3 iU.	NA A	NA A ess. No	NA NR continu	ous pov	wer solu	ution ava	ilable. N	
B906  Not for 4x4, fits only single and double cabin, fits only vehicles without footboard, fits only single air, not for change a bumperpart at the dealer, fits only rwd, not  SPRINTER 4,6-t  B906  Not for 4x4, fits only single and double cabin, fits only vehicles without footboard, fits only single air, not for change a bumperpart at the dealer, fits only rwd, not  SPRINTER 5-t  B906  Not for 4x4. Fits only single and double cabin. Fits or	06/06 - 06/18  y wheelbase 3250mm (swb), fits r 4motion, fits only 3.0 ton variar for models with original underru  06/06 - 06/18  y wheelbase 3250mm (swb), fits r 4motion, fits only 3.0 ton variar for models with original underru  06/06 - 06/18  lly wheelbase 3250mm (swb). Fit	only wheelbas nt, fits only 3.5 in protector, fit Cab Chassis only wheelbas nt, fits only 3.5 in protector, fit Cab Chassis	e 3665mm (mw ton variant, for s only 4.6 ton vi BR-511200 e 3665mm (mw ton variant, for s only 4.6 ton vi	b), fits ovehicles ariant  Brink b), fits ovehicles ariant  Brink Brink b), sits ovehicles ariant	E E only who s with a	3500 seelbase 4 and witho	1325mm ut footb 140 1325mm ut footb	EC (lwb)	, fits only f necessar EF2 , fits only f necessar	ry, models	s with fo	nm (xl -	have to	UNT300 Universal EC  BR-727477 Direct Fit 7	3 CU.	A Ang Harnintinuous	NA A ess. No	NA NR continu	ous pov	wer solu	ution ava	ilable. N	
B906  Not for 4x4, fits only single and double cabin, fits only vehicles without footboard, fits only single air, not for change a bumperpart at the dealer, fits only rwd, not  SPRINTER 4,6-t  B906  Not for 4x4, fits only single and double cabin, fits only vehicles without footboard, fits only single air, not for change a bumperpart at the dealer, fits only rwd, not  SPRINTER 5-t  B906  Not for 4x4. Fits only single and double cabin. Fits only for 4x4. Fits only single and double cabin. Fits only B906	06/06 - 06/18  y wheelbase 3250mm (swb), fits r 4motion, fits only 3.0 ton variar for models with original underru  06/06 - 06/18  y wheelbase 3250mm (swb), fits r 4motion, fits only 3.0 ton variar for models with original underru  06/06 - 06/18  lly wheelbase 3250mm (swb). Fits  06/06 - 06/18	only wheelbas nt, fits only 3.5 nn protector, fit  Cab Chassis only wheelbas nt, fits only 3.5 nn protector, fit  Cab Chassis cas only wheelbas cas only wheelbas Cab Chassis	BR-511400  BR-511400  BR-511400	b), fits ovehicles ariant  Brink b), fits ovehicles ariant  Brink Brink Brink Brink b).	E E only who s with a	3500 seelbase 4 and witho	140 1325mm 140 1325mm ut footb	EC (lwb)	fits only f necessal  EF2 fits only f necessal	ry, models	s with fo	nm (xl -	have to	UNT300 Universal EC  BR-727477 Direct Fit 7 ignition swit	3 CU. Pin Wiriched co	A Ang Harnintinuous	NA A ess. No	NA NR continu	ous po	wer solu	ution ava	ilable. N	
B906  Not for 4x4, fits only single and double cabin, fits only vehicles without footboard, fits only single air, not for change a bumperpart at the dealer, fits only rwd, not SPRINTER 4,6-t  B906  Not for 4x4, fits only single and double cabin, fits only vehicles without footboard, fits only single air, not for change a bumperpart at the dealer, fits only rwd, not SPRINTER 5-t  B906  Not for 4x4. Fits only single and double cabin. Fits on B906  Not for 4x4. Fits only single and double cabin. Fits or	06/06 - 06/18  y wheelbase 3250mm (swb), fits r 4motion, fits only 3.0 ton variar for models with original underru  06/06 - 06/18  y wheelbase 3250mm (swb), fits r 4motion, fits only 3.0 ton variar for models with original underru  06/06 - 06/18  lly wheelbase 3250mm (swb). Fits  06/06 - 06/18	only wheelbas nt, fits only 3.5 nn protector, fit  Cab Chassis only wheelbas nt, fits only 3.5 nn protector, fit  Cab Chassis cas only wheelbas cas only wheelbas Cab Chassis	BR-511400  BR-511400  BR-511400	b), fits ovehicles ariant  Brink b), fits ovehicles ariant  Brink Brink Brink Brink b).	E E only who s with a	3500 seelbase 4 and witho	140 1325mm 140 1325mm ut footb	EC (lwb)	fits only f necessal  EF2 fits only f necessal	ry, models	s with fo	nm (xl -	have to	UNT300 Universal EC  BR-727477 Direct Fit 7 ignition swit UNTEC2W	3 CU. Pin Wiriched co	A Ang Harnintinuous	NA A ess. No	NA NR continu	ous po	wer solu	ution ava	ilable. N	
B906  Not for 4x4, fits only single and double cabin, fits only vehicles without footboard, fits only single air, not for change a bumperpart at the dealer, fits only rwd, not SPRINTER 4,6-t B906  Not for 4x4, fits only single and double cabin, fits only vehicles without footboard, fits only single air, not for change a bumperpart at the dealer, fits only rwd, not SPRINTER 5-t B906  Not for 4x4. Fits only single and double cabin. Fits or B906  Not for 4x4. Fits only single and double cabin. Fits or WALENTE	06/06 - 06/18  y wheelbase 3250mm (swb), fits r 4motion, fits only 3.0 ton variar t for models with original underru  06/06 - 06/18  y wheelbase 3250mm (swb), fits r 4motion, fits only 3.0 ton variar t for models with original underru  06/06 - 06/18  lly wheelbase 3250mm (swb). Fit  06/06 - 06/18  uly wheelbase 3250mm (swb). Fit	only wheelbas nt, fits only 3.5 in protector, fit Cab Chassis only wheelbas nt, fits only 3.5 in protector, fit Cab Chassis is only wheelba Cab Chassis is only wheelba	BR-511400	D), fits of vehicles ariant  Brink D), fits of vehicles ariant  Brink Brink Wb).  Brink Wb).	E E E	3500 as 500	140 140 1325mm ut footb 150	EC (lwb) poard, i	fits only f necessal  EF2 fits only f necessal	ry, models	s with fo	nm (xl -	have to	UNT300 Universal EC  BR-727477 Direct Fit 7 lignition swit UNTEC2W Universal EC	3 CU.	A ng Harnintinuous	A ess. No s power	NR continu solutio	ous po	wer solu	ution ava	ilable. N	
B906  Not for 4x4, fits only single and double cabin, fits only vehicles without footboard, fits only single air, not for change a bumperpart at the dealer, fits only rwd, not SPRINTER 4,6-t B906  Not for 4x4, fits only single and double cabin, fits only vehicles without footboard, fits only single air, not for change a bumperpart at the dealer, fits only rwd, not SPRINTER 5-t B906  Not for 4x4. Fits only single and double cabin. Fits or B906  Not for 4x4. Fits only single and double cabin. Fits or WALENTE	06/06 - 06/18  y wheelbase 3250mm (swb), fits r 4motion, fits only 3.0 ton variar for models with original underru  06/06 - 06/18  y wheelbase 3250mm (swb), fits r 4motion, fits only 3.0 ton variar for models with original underru  06/06 - 06/18  lly wheelbase 3250mm (swb). Fits  06/06 - 06/18	only wheelbas nt, fits only 3.5 in protector, fit Cab Chassis only wheelbas nt, fits only 3.5 in protector, fit Cab Chassis is only wheelba Cab Chassis is only wheelba	BR-511400  BR-511400  BR-511400	D), fits of vehicles ariant  Brink D), fits of vehicles ariant  Brink Brink Wb).  Brink Wb).	E E E	3500 as 500	140 1325mm 140 1325mm ut footb	EC (lwb) poard, i	fits only f necessal  EF2  fits only f necessal  Fits only f necessal	ry, models	s with fo	nm (xl -	have to	UNT300 Universal EC  BR-727477 Direct Fit 7 ignition swit UNTEC2W	3 .U.	A Ang Harnintinuous	NA A ess. No	NA NR continu	ous po	wer solu	ution ava	ilable. N	
B906  Not for 4x4, fits only single and double cabin, fits only vehicles without footboard, fits only single air, not for change a bumperpart at the dealer, fits only rwd, not SPRINTER 4,6-t B906  Not for 4x4, fits only single and double cabin, fits only vehicles without footboard, fits only single air, not for change a bumperpart at the dealer, fits only rwd, not SPRINTER 5-t B906  Not for 4x4. Fits only single and double cabin. Fits on B906  Not for 4x4. Fits only single and double cabin. Fits or WALENTE  W639	06/06 - 06/18  y wheelbase 3250mm (swb), fits r 4motion, fits only 3.0 ton variar t for models with original underru  06/06 - 06/18  y wheelbase 3250mm (swb), fits r 4motion, fits only 3.0 ton variar t for models with original underru  06/06 - 06/18  lly wheelbase 3250mm (swb). Fit  06/06 - 06/18  uly wheelbase 3250mm (swb). Fit	only wheelbas nt, fits only 3.5 nn protector, fit  Cab Chassis only wheelbas nt, fits only 3.5 nn protector, fit  Cab Chassis sonly wheelbas Cab Chassis sonly wheelba Cab Chassis sonly wheelba Bus  Bus	BR-511400	D), fits covehicles ariant  Brink D), fits covehicles ariant  Brink Brink Brink Brink Brink Brink Brink Brink	E E E E	3500 as 500 as 5	140 140 1325mm ut footb 150	n (lwb) looard, i  EC n (lwb) looard, i  EC  EC	fits only f necessal  EF2  fits only f necessal  Fits only f necessal	ry, models	s with fo	nm (xl -	have to	UNT300 Universal EC  BR-72747; Direct Fit 7 ignition swit UNTEC2W UNIVEC2W	3 .U.	A ng Harnintinuous	A ess. No s power	NR continu solutio	ous po	wer solu	ution ava	ilable. N	
B906  Not for 4x4, fits only single and double cabin, fits only vehicles without footboard, fits only single air, not for change a bumperpart at the dealer, fits only rwd, not SPRINTER 4,6-t  B906  Not for 4x4, fits only single and double cabin, fits only vehicles without footboard, fits only single air, not for change a bumperpart at the dealer, fits only rwd, not SPRINTER 5-t  B906	06/06 - 06/18  y wheelbase 3250mm (swb), fits r 4motion, fits only 3.0 ton variar t for models with original underru  06/06 - 06/18  y wheelbase 3250mm (swb), fits r 4motion, fits only 3.0 ton variar t for models with original underru  06/06 - 06/18  nly wheelbase 3250mm (swb). Fit  06/06 - 06/18  00/06 - 06/18  00/06 - 06/18  00/06 - 06/18  00/06 - 06/18	only wheelbas nt, fits only 3.5 nn protector, fit  Cab Chassis only wheelbas nt, fits only 3.5 nn protector, fit  Cab Chassis sonly wheelbas Cab Chassis sonly wheelba Cab Chassis sonly wheelba Bus  Bus	BR-511400 se 3665mm (mw. ton variant, for s only 4.6 ton v	D), fits covehicles ariant  Brink D), fits covehicles ariant  Brink Brink Brink Brink Brink Brink Brink Brink	E E E E	3500 as 500 as 5	140 140 1325mm ut footb 150 150	n (lwb) looard, i  EC n (lwb) looard, i  EC  EC	FF2 fits only f necessal	ry, models	s with fo	nm (xl -	have to	UNT300 Universal EC  BR-72747; Direct Fit 7 ignition swit UNTEC2W Universal EC  UNTEC2W Universal EC	3 UU. Pin Wirin Wi	NA Ang Harnntinuous NA NA	NA A A ess. No power NA NA	NA NR Continu solution NR NR	ous po	wer solu	ution ava	ilable. N	
B906  Not for 4x4, fits only single and double cabin, fits only vehicles without footboard, fits only single air, not for change a bumperpart at the dealer, fits only rwd, not SPRINTER 4,6-t B906  Not for 4x4, fits only single and double cabin, fits only vehicles without footboard, fits only single air, not for change a bumperpart at the dealer, fits only rwd, not SPRINTER 5-t B906  Not for 4x4. Fits only single and double cabin. Fits on B906  Not for 4x4. Fits only single and double cabin. Fits on WALENTE  W639	06/06 - 06/18  y wheelbase 3250mm (swb), fits r 4motion, fits only 3.0 ton variar t for models with original underru  06/06 - 06/18  y wheelbase 3250mm (swb), fits r 4motion, fits only 3.0 ton variar t for models with original underru  06/06 - 06/18  nly wheelbase 3250mm (swb). Fit  06/06 - 06/18  00/06 - 06/18  00/06 - 06/18  00/06 - 06/18  00/06 - 06/18	only wheelbas nt, fits only 3.5 nn protector, fit  Cab Chassis only wheelbas nt, fits only 3.5 nn protector, fit  Cab Chassis sonly wheelbas Cab Chassis sonly wheelba Cab Chassis sonly wheelba Bus  Bus	BR-511400 se 3665mm (mw. ton variant, for s only 4.6 ton v	D), fits covehicles ariant  Brink D), fits covehicles ariant  Brink Brink Brink Brink Brink Brink Brink Brink	E E E E	3500 as 500 as 5	140 140 1325mm ut footb 150 150	n (lwb) looard, i  EC n (lwb) looard, i  EC  EC	FF2 fits only f necessal	ry, models	s with fo	nm (xl -	have to	UNT300 Universal EC  BR-727477 Direct Fit 7 ignition swit UNTEC2W Universal EC  UNTEC2W Universal EC UNT300	3 UU. Pin Wirin Wi	NA Ang Harnntinuous NA NA	NA A A ess. No power NA NA	NA NR Continu solution NR NR	ous po	wer solu	ution ava	ilable. N	
B906  Not for 4x4, fits only single and double cabin, fits only vehicles without footboard, fits only single air, not for change a bumperpart at the dealer, fits only rwd, not SPRINTER 4,6-t B906  Not for 4x4, fits only single and double cabin, fits only vehicles without footboard, fits only single air, not for change a bumperpart at the dealer, fits only rwd, not SPRINTER 5-t B906  Not for 4x4. Fits only single and double cabin. Fits on B906  Not for 4x4. Fits only single and double cabin. Fits on WALENTE W639  W639	06/06 - 06/18  y wheelbase 3250mm (swb), fits r 4motion, fits only 3.0 ton variar t for models with original underru  06/06 - 06/18  y wheelbase 3250mm (swb), fits r 4motion, fits only 3.0 ton variar t for models with original underru  06/06 - 06/18  ally wheelbase 3250mm (swb). Fit  06/06 - 06/18  01/05 - 09/14  07/06 - 02/15	only wheelbas nt, fits only 3.5 nn protector, fit  Cab Chassis only wheelbas nt, fits only 3.5 nn protector, fit  Cab Chassis can only wheelbas can chassis can only wheelbas and cab Chassis can only wheelbas Bus  Bus	BR-511400 se 3665mm (mw ton variant, for s only 4.6 ton va	o), fits c vehicles ariant  Brink o), fits c vehicles ariant  Brink bb).  Brink bb).  Brink Brink Brink	e E E E E	assessed and without a seelbase and without a	1325mm ut footb  140  1325mm ut footb  150  150  100	EC   EC   EC	FF2 fits only f necessar	ry, models	s with fo	nm (xl -	have to	UNT300 Universal EC  BR-727477 Direct Fit 7 ignition swit UNTEC2W Universal EC  UNTEC2W Universal EC  UNT300 Universal EC	3 U.  Pin Wirithed co.  3 U.  3 U.  3 U.	NA Ang Harnintinuous NA NA	NA A ess. No 6 power NA NA	NA  NR  continu solutio  NR  NR	ous pov	wer solu	ution ava	ilable. N	
B906  Not for 4x4, fits only single and double cabin, fits only vehicles without footboard, fits only single air, not for change a bumperpart at the dealer, fits only rwd, not SPRINTER 4,6-t B906  Not for 4x4, fits only single and double cabin, fits only vehicles without footboard, fits only single air, not for change a bumperpart at the dealer, fits only rwd, not SPRINTER 5-t B906  Not for 4x4. Fits only single and double cabin. Fits on B906  Not for 4x4. Fits only single and double cabin. Fits on WALENTE W639  W639	06/06 - 06/18  y wheelbase 3250mm (swb), fits r 4motion, fits only 3.0 ton variar t for models with original underru  06/06 - 06/18  y wheelbase 3250mm (swb), fits r 4motion, fits only 3.0 ton variar t for models with original underru  06/06 - 06/18  ally wheelbase 3250mm (swb). Fit  06/06 - 06/18  01/05 - 09/14  07/06 - 02/15	only wheelbas nt, fits only 3.5 nn protector, fit  Cab Chassis only wheelbas nt, fits only 3.5 nn protector, fit  Cab Chassis can only wheelbas can chassis can only wheelbas and cab Chassis can only wheelbas Bus  Bus	BR-511400 se 3665mm (mw. ton variant, for s only 4.6 ton v	o), fits c vehicles ariant  Brink o), fits c vehicles ariant  Brink bb).  Brink bb).  Brink Brink Brink	e E E E E	assessed and without a seelbase and without a	140 140 1325mm ut footb 150 150	EC   EC   EC	FF2 fits only f necessal	ry, models	s with fo	nm (xl -	have to	UNT300 Universal EC  UNT300 Universal EC  BR-727477 Direct Fit 7 ignition swit UNTEC2W Universal EC  UNT300 Universal EC  UNT300 Universal EC	3 U.  Pin Wirithed co. 3 U. 3 U. 3 U.	NA Ang Harnntinuous NA NA	NA A A ess. No power NA NA	NA NR Continu solution NR NR	ous pov	wer solu	ution ava	ilable. N	
B906  Not for 4x4, fits only single and double cabin, fits only vehicles without footboard, fits only single air, not for change a bumperpart at the dealer, fits only rwd, not SPRINTER 4,6-t  B906  Not for 4x4, fits only single and double cabin, fits only vehicles without footboard, fits only single air, not for change a bumperpart at the dealer, fits only rwd, not SPRINTER 5-t  B906  Not for 4x4. Fits only single and double cabin. Fits on B906  Not for 4x4. Fits only single and double cabin. Fits on WALENTE  W639	06/06 - 06/18  y wheelbase 3250mm (swb), fits r 4motion, fits only 3.0 ton variar for models with original underru  06/06 - 06/18  y wheelbase 3250mm (swb), fits r 4motion, fits only 3.0 ton variar for models with original underru  06/06 - 06/18  ly wheelbase 3250mm (swb). Fit  06/06 - 06/18  01/05 - 09/14  07/06 - 02/15	only wheelbas nt, fits only 3.5 nn protector, fit  Cab Chassis only wheelbas nt, fits only 3.5 nn protector, fit  Cab Chassis Cab Chassis cs only wheelbas Cab Chassis ss only wheelbas Bus  Bus  Bus	BR-511400 se 3665mm (mw ton variant, for s only 4.6 ton va	o), fits of vehicles ariant  Brink o), fits of vehicles ariant  Brink Brink b).  Brink Brink Brink Brink Brink Brink	e E E E E E E	3500 eelbase 4 nd witho 3500 3500 3500 2500 2500	1325mm ut footb  140  1325mm ut footb  150  150  100	EC EC EC EC	FF2 fits only f necessar	ry, models	s with fo	nm (xl -	have to	UNT300 Universal EC  BR-727477 Direct Fit 7 ignition swit UNTEC2W Universal EC  UNTEC2W Universal EC  UNT300 Universal EC	3 U.  Pin Wirithed co. 3 U. 3 U. 3 U. 3 U.	NA Ang Harnintinuous NA NA	NA A ess. No 6 power NA NA	NA  NR  continu solutio  NR  NR	ous pov	wer solu	ution ava	ilable. N	

DESCRIPTION	YEAR (MM/YY)	вору	TOWBAR PART No.	BRAND	TOWBAR CLASS	T CAP (KG)	BW (KG)	COATING	LUG / BALL TYPE	LUG PART No.	REMOVE BUMPER	CUT OUT	EXPOSURE	FITTING TIME (HRS)	WIRING HARNESS PART No.	WIRING TIME (HRS)	REVERSE SENSOR	FOG CUT OFF	CODING	C2 SUPPORT	SUPPORT	SUPPORT	OEM CON -NECTORS	TSP SUPPORT
MERCEDES-BENZ																Ref	er to ow	ners mar	nual for t	owing ca	pacity a	nd additio	onal require	ement
VITO																								
639	04/04 - 08/10	Van, Wagon	BR-419000	Brink	Е	2500	100	EC	EF2						BR-727455	1.5	Α		0					
															Direct Fit CAN	-Bus W	iring H	arness.						
639, W639	04/04 - 08/10	Bus, Van, Wagon	BR-419000	Brink	Е	2500	100	EC	EF2						UNT300	3	NA	NA	NA					
															Universal ECU									
W447, W639	01/05 - 09/14	Bus, Van	BR-479200	Brink	Е	2500	100	EC	EDD						UNTEC2W	3	NA	NA	NR					
															Universal ECU									
VITO / MIXTO																								
W639	04/04 - 09/14	Van	BR-479200	Brink	Е	2500	100	EC	EDD						BR-727455	1.5	Α		0					
															Direct Fit CAN	-Bus W	iring H	arness.						
W639	04/04 - 02/15	Van	BR-419000	Brink	Е	2500	100	EC	EF2						BR-727455	1.5	Α		0					
															Direct Fit CAN	-Bus W	iring H	arness.						
W639	04/04 - 02/15	Van	BR-419000	Brink	Е	2500	100	EC	EF2						UNT300	3	NA	NA	NA					
															Universal ECU									
W639	01/05 - 09/14	Van	BR-479200	Brink	Е	2500	100	EC	EDD						UNTEC2W	3	NA	NA	NR					
															Universal ECU									